

## **WELSPUN ENTERPRISES LTD**

## An Infra Player with a Difference





### SAFE HARBOR

The information contained in this presentation is provided by Welspun Enterprises Limited (the "Company"). Although care has been taken to ensure that the information in this presentation is accurate, and that the opinions expressed are fair and reasonable, the information is subject to change without notice, its accuracy, fairness or completeness is not guaranteed and has not been independently verified and no express or implied warranty is made thereto. You must make your own assessment of the relevance, accuracy and adequacy of the information contained in this presentation and must make such independent investigation as you may consider necessary or appropriate for such purpose. Neither the Company nor any of its directors assume any responsibility or liability for, the accuracy or completeness of, or any errors or omissions in, any information or opinions contained herein. Neither the Company nor any of its directors, officers, employees or affiliates nor any other person accepts any liability (in negligence, or otherwise) whatsoever for any loss howsoever arising from any use of this presentation or its contents or otherwise arising in connection therewith.

The statements contained in this document speak only as at the date as of which they are made, and the Company expressly disclaims any obligation or undertaking to supplement, amend or disseminate any updates or revisions to any statements contained herein to reflect any change in events, conditions or circumstances on which any such statements are based. By preparing this presentation, none of the Company, its management, and their respective advisers undertakes any obligation to provide the recipient with access to any additional information or to update this presentation or any additional information or to correct any inaccuracies in any such information which may become apparent. This document is for informational purposes and does not constitute or form part of a prospectus, a statement in lieu of a prospectus, an offering circular, offering memorandum, an advertisement, and should not be construed as an offer to sell or issue or the solicitation of an offer or an offer document to buy or acquire or sell securities of the Company or any of its subsidiaries or affiliates under the Companies Act, 2013, the Securities and Exchange Board of India (Issue of Capital and Disclosure Requirements) Regulations, 2009, both as amended, or any applicable law in India or as an inducement to enter into investment activity. No part of this document should be considered as a recommendation that any investor should subscribe to or purchase securities of the Company or any of its subsidiaries or affiliates and should not form the basis of, or be relied on in connection with, any contract or commitment or investment decision whatsoever. This document is not financial, legal, tax, investment or other product advice.

This presentation contains statements of future expectations and other forward-looking statements which involve risks and uncertainties. These statements include descriptions regarding the intent, belief or current expectations of the Company or its officers with respect to the consolidated results of operations and financial condition, and future events and plans of the Company. These statements can be recognized by the use of words such as "expects," "plans," "will," "estimates," or words of similar meaning. Such forward-looking statements are not guarantees of future performance and actual results, performances or events may differ from those in the forward-looking statements as a result of various factors and assumptions. You are cautioned not to place undue reliance on these forward looking statements, which are based on the current view of the management of the Company on future events. No assurance can be given that future events will occur, or that assumptions are correct. The Company does not assume any responsibility to amend, modify or revise any forward-looking statements, on the basis of any subsequent developments, information or events, or otherwise.

Any reference herein to "the Company" shall mean Welspun Enterprises Limited, together with its consolidated subsidiaries.



## **KEY INVESTMENT HIGHLIGHTS**



comes with vast experience of

- Nurturing businesses
- -Executing marquee projects
  - Investing & timely value unlocking

## **Sunrise Road Sector**

~ Rs. 5.35 Trillion of road projects to be awarded in next 5 years

## Hybrid Annuity Model (HAM) Opportunity

- -Win-win model for government & developer
- Around half of road awards happening through HAM

## Welspun Enterprises

- Focussed purely on HAM
- Robust order book provides strong visibility
- Demonstrated operational excellence
  - Financial strength

## **Asset Light Model**

- Focussed on Project Management Consultancy (PMC)
  - Minimal Plant & Machinery
    - Low Working Capital
- Continuous asset value unlocking
  - High RoCE, Low Leverage



## **KEY INVESTMENT HIGHLIGHTS**



## Welspun Group

comes with vast experience of

- Nurturing businesses
- -Executing marquee projects
  - Investing & timely value unlocking

## **Sunrise Road Sector**

~ Rs. 5.35 Trillion of road projects to be awarded in next 5 years

## Hybrid Annuity Model (HAM) Opportunity

-Win-win model for government & developer
 - Around half of road awards happening through HAM

## Welspun Enterprises

- Focussed purely on HAM
- Robust order book provides strong visibility
- Demonstrated operational excellence
   Financial strength

## **Asset Light Model**

- Focussed on Project Management Consultancy (PMC)
  - Minimal Plant & Machinery
    - Low Working Capital
  - -Continuous asset value unlocking
    - High RoCE, Low Leverage



### **WELSPUN GROUP OVERVIEW**

FY19 Revenue Rs. 185 bn

CAGR 21% (1995-2019)

FY19 EBITDA Rs. 25 bn

Overall 13% EBITDA margin

## Fixed Asset Base Rs. 61 bn

Asset creation calibrated to Demand & Cash flows

### Net Debt of Rs. 32 bn

Continuous focus on reducing high cost debt

Net Debt to Equity of 0.40 x

## 25,000+ Employees

Managing large, diverse workforce across geographies

## **Strong Credit Rating**

Welspun India: AA

Welspun Corp: AA-

Welspun Enterprises: AA



# Global Leader in Home Textiles

Ranked #1 Home Textile Supplier to USA 5 Times in Last 6 Years



# Global Leader in Large Diameter Pipes

Manufacturing facilities in India, Saudi Arabia & USA



# Specialised HAM Infra player

Completed India's first 14 lane Expressway in record time of 19 months vs scheduled 30 months



## **GROUP'S RICH EXPERIENCE OF PROJECT EXECUTION**



History of designing & building manufacturing plants & projects worth USD 3 bn+



Successfully built Anjar Welspun City, spread across 2,500 acres in Gujarat



Built renewable energy portfolio of 1,000+ MW worth Rs.10,000+ crores & successfully divested it



Track record of delivering quality projects, on or before time



Successfully built one-of-its-kind anciliarisation (captive outsourcing) model in Textiles



Experience of value unlocking from assets of more than Rs. 130 bn in the past five years

Group vision to be among the Top-3 HAM players in the country



## **KEY INVESTMENT HIGHLIGHTS**

## Welspun Group

comes with vast experience of
- Nurturing businesses
- Executing marquee projects
- Investing & timely value

unlocking

## **Sunrise Road Sector**

~ Rs. 5.35 Trillion of road projects to be awarded in next 5 years

## Hybrid Annuity Model (HAM) Opportunity

-Win-win model for government & developer - Around half of road awards happening through HAM

## Welspun Enterprises

- Focussed purely on HAM
- Robust order book provides strong visibility
- Demonstrated operational excellence
   Financial strength

## **Asset Light Model**

- Focussed on Project Management Consultancy (PMC)
  - Minimal Plant & Machinery
    - Low Working Capital
- Continuous asset value unlocking
  - High RoCE, Low Leverage



### ROAD SECTOR WITH STRONG THRUST FROM GOVERNMENT

## Road Infrastructure a vital ingredient for country's GDP growth



**Only ~5%** 

of Indian Roads are national / state highways

### 8.1% of GDP

As per IMF, required spend on Infra in India

### **8x Multiplier effect**

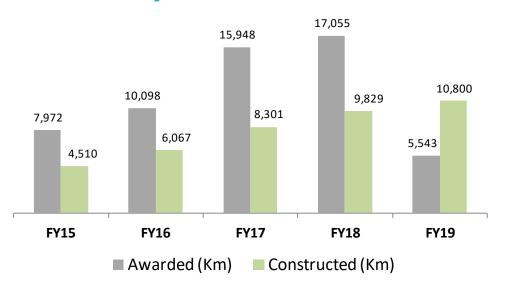
Investment in roads

has multiplier impact on GDP growth

## **Employment**

Local employment generation

## **MoRTH Projects in Kms**



# **Increasing Road Projects Awarding & Spending**

Budget 2019-20 has allocated

Rs. 1.12 Trillion

for Ministry of Road Transport and Highways

Source: RBI, NHAI, MoRTH



### FUTURE POTENTIAL PROVIDES HUGE BIDDING OPPORTUNITY

~Rs. 5.35 Trillion

Road projects expected to be awarded in next 5 years

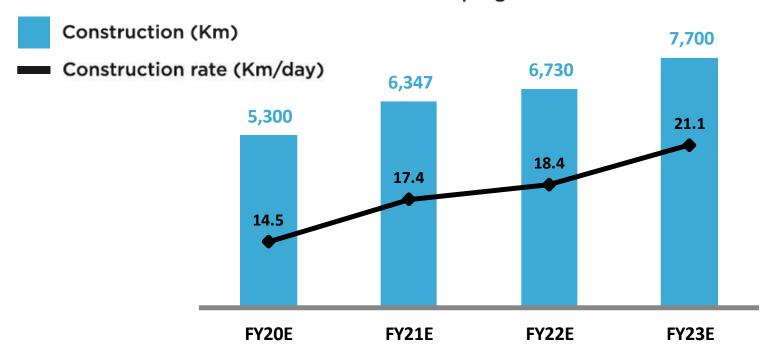
India Ranks 63 / 140

India's infrastructure rank, while improved from Rank#87 in 2015, still has a long way to go

34,800 kms

Bharatmala project total construction target by 2022

NHAI: Planned construction of the Bharatmala programme



~1.5x growth expected in annual road construction in next 4 years



### POTENTIAL UNDER BUY & TURNAROUND STRATEGY

Several HAM projects awarded to various infra players with weaker balance sheet are not financially closed...

....Welspun Enterprises with its strong banking relationship backed with strong balance sheet sees this as an opportunity to be a Turnaround Specialist

### Welspun Enterprises' Turnaround Record - 3 projects till date

- 1) Gagalheri-Saharanpur-Yamunanagar (GSY)
- 2) Chutmalpur-Ganeshpur & Roorkee-Chutmalpur-Gagalheri (CGRG)

#### Concessionaire

Concessionaire not in a position to achieve financial closure



Financially closed within 2 months

3) Chikhali-Tarsod (Package-IIA)

#### Concessionaire

Concessionaire not in a position to achieve financial closure



Financially closed within 1 month



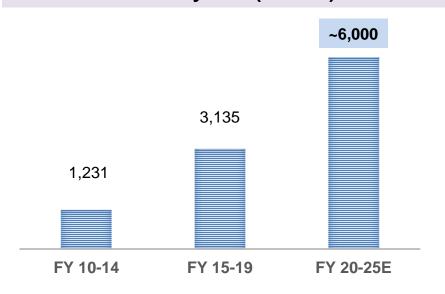
### WATER SECTOR – KEY FOCUS AREA IN MODI 2.0

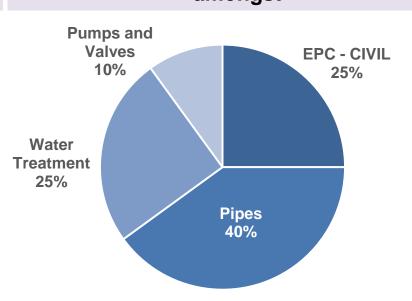
### Government's Mission: 'Nal se Jal'

Target of providing 100% piped water to all households by 2024 (from current 18%)

# Investments in water area to double in the next 5 years (Rs. Bn)

# Major Project cost likely to be distributed amongst





A new 'Jal Shakti' Ministry formed unifying the water management functions

Expected to Translate into Rs. ~ 6,000 bn investment in the next 5 Years



### **KEY INVESTMENT HIGHLIGHTS**

## Welspun Group

comes with vast experience of

- Nurturing businesses
- -Executing marquee projects
  - Investing & timely value unlocking

## **Sunrise Road Sector**

~ Rs. 5.35 Trillion of road projects to be awarded in next 5 years

## Hybrid Annuity Model (HAM) Opportunity

- -Win-win model for government & developer
- Around half of road awards happening through HAM

## Welspun Enterprises

- Focussed purely on HAM
- Robust order book provides strong visibility
- Demonstrated operational excellence
   Financial strength

## **Asset Light Model**

- Focussed on Project Management Consultancy (PMC)
  - Minimal Plant & Machinery
    - Low Working Capital
- Continuous asset value unlocking
  - High RoCE, Low Leverage

## NHAI HYBRID ANNUITY MODEL (HAM) INTRODUCED IN 2016....

....to overcome BOT issues including

**Land Acquisition** 

Change of scope

Traffic changes

**Toll Risk** 

**Financing** 

....thus, now NHAI awarding projects under HAM and pure EPC.

### HAM advantageous to both Developer & Authority

NHAI as a partner providing 40% funding

For Developer

For Authority

12-15% of project cost Minimal Equity requirement

At least 80% land provided by the authority on appointed date. COD given based on land provided

**All Clearances** provided by the authority before appointed date

No Toll Collection O&M covered

Risk No traffic risk

by separate payments from authority

During construction, Better Credit Rating than BOT on account of lower risk

Once constructed, AAA (SO) Credit Rating as semi-annual assured payments from NHAI

**Public Private** Partnership to build world class infrastructure

Lesser Cash **Outflow** as compared to EPC model

Revenue Generation from toll collection which funds the annuity

**Quality Assured** due to maintenance obligation of 15 years by concessionaire



## **KEY INVESTMENT HIGHLIGHTS**

## Welspun Group

comes with vast experience of

- Nurturing businesses
- -Executing marquee projects
  - Investing & timely value unlocking

## **Sunrise Road Sector**

~ Rs. 5.35 Trillion of road projects to be awarded in next 5 years

## Hybrid Annuity Model (HAM) Opportunity

-Win-win model for government & developer - Around half of road awards happening through HAM



## Welspun Enterprises

- Focussed purely on HAM
- Robust order book provides strong visibility
- Demonstrated operational excellence
  - Financial strength

## **Asset Light Model**

- Focussed on Project Management Consultancy (PMC)
  - Minimal Plant & Machinery
    - Low Working Capital
- Continuous asset value unlocking
  - High RoCE, Low Leverage

## ROBUST HAM PORTFOLIO: Rs. 85+ BILLION, 590+ KM WITH....

# ....Order book of Rs. 46 Billion#

Book-to-bill of ~2.3 times:

Robust order book provides strong visibility

Net Cash position... Cash on books

Rs. 3.3 Billion

Among very

## **Few Infra Developers**

with 'AA' family credit rating
Long term AA
Short term A1+

### **Strong Banking Relationship**

ensures early financial closure at optimal rates

**500+km** Toll projects

Completed India's First 14 lane Expressway in

Record Time of 19 months (vs. 30 months)

**Superior Execution** 

All projects running ahead of schedule

High value creation with focus on HAM Projects

# excluding GST

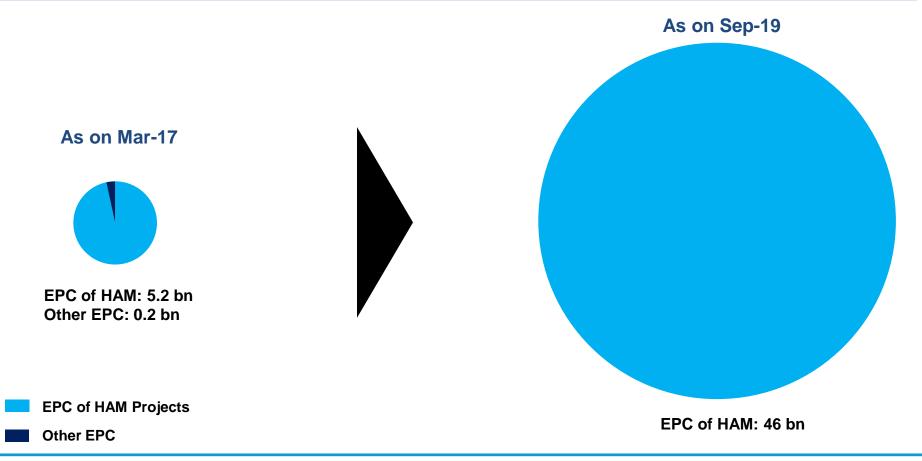
FINANCIAL STRENGTH



### STRONG PLATFORM SET FOR FUTURE GROWTH

Continuously building HAM portfolio through bid / buy strategy for profitable growth

Current order book at ~Rs 46 billion (excluding GST)



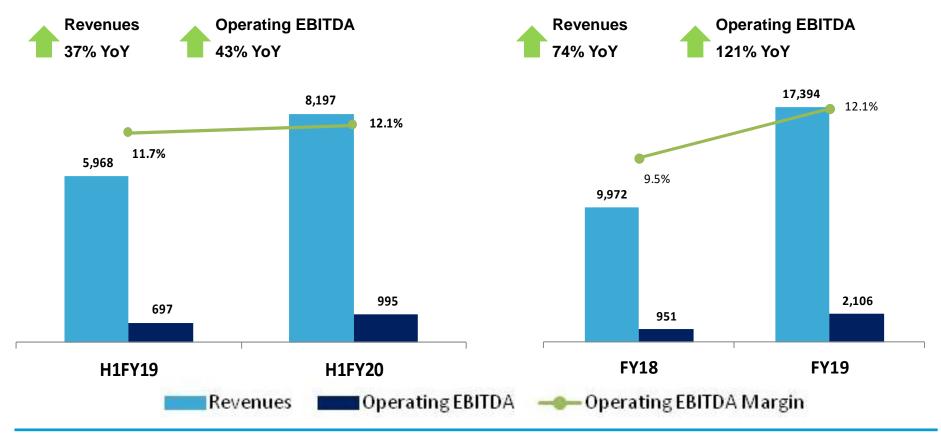


### **OPERATING LEVERAGE TO IMPROVE MARGINS**

H1FY20 revenue contributed by 5 HAM projects as against 3 in last year

Margin improvement as fixed cost absorption increased with higher execution on multiple projects

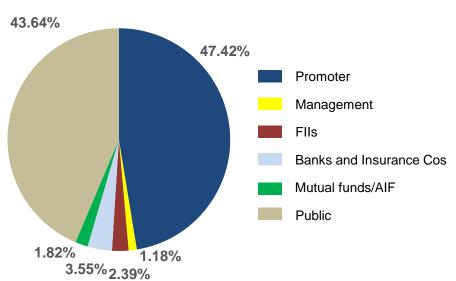
### Revenues and Operating EBITDA (Rs. Million)





### WITH UNDIVIDED FOCUS ON SHAREHOLDER VALUE CREATION

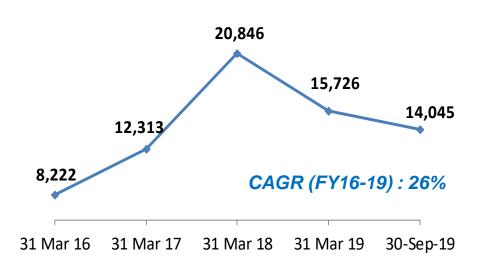
#### **Shareholding Pattern (as on 30<sup>th</sup> Sep 2019)**



#### **Market Statistics**

As on Sep 30, 2019	INR	USD
Price per share (Face value Rs. 10 per share)	94.85	1.34
No of Shares outstanding (Mn)	148	148
Market Capitalization (Mn)	14,045	198
Daily Average Trading Volumes (Q2FY20) No of shares in Mn	0.21	0.21
Daily Average Trading Value (Q2FY20) (Mn)	21.15	.3

#### Market Cap (Rs. Million)



#### **Creating Shareholder value**

#### **Share Buyback**

- Bought back ~27 mn shares at Rs. 62 per share
- Total cash outflow of Rs. 1.67 bn
- Completed in March 2017

#### **Stated Dividend Distribution Policy**

- Endeavor to achieve distribution of an amount of profit subject to maximum of 25% of Profit After Tax
- Applicable FY18 onwards
- FY19 dividend at Rs. 2 per share



### THROUGH AN EXPERIENCED BOARD AND MANAGEMENT

#### **Board of Directors**

#### B.K.Goenka, Chairman

- Amongst India's most dynamic businessmen
- Ranked amongst India's Most Powerful CEOs by Economic Times

#### Rajesh Mandawewala, Group MD

- · Associated with Welspun Group since 1985 as promoter
- Chartered Accountant with experience across industries

#### Dr. Aruna Sharma, Independent Director

- Retired IAS officer (1982 batch, Madhya Pradesh cadre) with 38+ years of experience and PhD (Dev. Economics)
- Expertise in IT, Big Data & Cyber Security, Steel, Rural Development.

#### Mohan Tandon, Independent Director

- Ex MD of GIC of India, and Chairman & MD of National Insurance Co. Ltd.
- Expert in Org. Restructuring; Productivity-oriented Incentive Schemes

#### Raghav Chandra, Independent Director

- Retd. IAS officer (1982 batch) with more than 3 decades of experience.
- Held key positions with Center / State Govt. at various levels; Expert in Infrastructure Development & Public Private Partnership

#### **Management Team**

#### Sandeep Garg, Managing Director & CEO, Member of Board

- Harvard Graduate with 30+ years experience in diverse roles in infrastructure and oil & gas sector
- Prior experience with ONGC, Punj Lloyd, IL&FS

#### Asim Chakraborty, Chief Operating Officer (COO) - Highways

 32 years experience in Designing, Engineering and Construction of Infrastructure projects

#### Banwari Lal Biyani, Operation Head - BOT & EPC

 AICWA professional with approx 39 years experience in Commercial, Planning & Budgeting, Business Excellence & Strategy and Operations

#### Jitendra Jain, President, Finance

 23+ years experience in capital raising, debt financing, structured finance, investments, cash management, forex and investor relations

#### Yogen Lal, Head-Water Business

· Civil engineer with 26+ years experience in water segment

#### **Management Team : Group Support**

#### Akhil Jindal, Group CFO & Head - Strategy

- 22+ years of experience in corporate finance, M&A, strategy and fund raising
- Significantly contributed to Welspun Group in the last 12 years with its global expansion plans

#### Deepak Chauhan, Head – Group Legal

20 years experience in legal, majorly in infrastructure and transportation

#### Devendra Patil, Head - Group Secretarial

• 30+ years experience in secretarial and legal



### **KEY INVESTMENT HIGHLIGHTS**

## Welspun Group

comes with vast experience of

- Nurturing businesses
- -Executing marquee projects
  - Investing & timely value unlocking

## **Sunrise Road Sector**

~ Rs. 5.35 Trillion of road projects to be awarded in next 5 years

## Hybrid Annuity Model (HAM) Opportunity

 -Win-win model for government & developer
 Around half of road awards happening through HAM

## Welspun Enterprises

- Focussed purely on HAM
- Robust order book provides strong visibility
- Demonstrated operational excellence - Financial strength

- Focussed on Project Management Consultancy (PMC)
  - Minimal Plant & Machinery
    - Low Working Capital
- Continuous asset value unlocking
  - High RoCE, Low Leverage



## ONE OF ITS KIND ASSET LIGHT MODEL

	De-risked exe	ecution model	l I
Focus only on HAM	Undertakes only High Value Added PMC	Minimal EPC Assets	Value unlocking from assets
Leverages balance sheet strength & financial closure abilities	Construction completely outsourced. Project supervision	Minimal Plant & Machinery; no investment blockage	Continuous unlocking of capital from assets
Cherry pick projects through bid or buy model	Flexibility across geographies and infra sub-sectors	Minimal working capital	Cash recycled  Value creation through regular churn of assets
Lower risk due to the model structure	Benefits of local subcontractor with		
	location efficiencies		
Asset Light Model			
Higher RoCE	Positive FCF	Lower Risk	Lower leverage

PMC : Project Management Consultancy



### CREATING VALUE THROUGH A PROFOUND STRATEGY

1

### Bid for differentiated HAM projects/ Buy distressed HAM projects

- Lower competition
- Better IRRs

2

## Achieve early financial closure

- Strong Balance Sheet
- Reduced finance cost

3

# Award construction to best suited sub-contractor

- Reduce execution risk
- Minimal investment in Plant & Machinery

4

## Project Management Consultancy

- Rigorous monitoring
- Achieve early completion

8

## Reinvest proceeds in new projects

 Ensure optimal balance sheet size 7

#### Timely value unlocking

- Divest to long term investor with lower cost
- Sustained Cashflow

6

## Refinance to reduce interest cost

- Rating revision
- Reduce financing cost

5

## Achieve COD ahead of schedule

- Earn early completion bonus
- Improve returns



### DELHI MEERUT E-WAY: VALIDATING OUR DIFFERENTIATED STRATEGY

Project Under the Aegis of Prime Minister of India Shri Narendra Modi and NHAI

Laying of foundation stone

**Inauguration of completed project** 





- ★ India's FIRST 14-Lane Expressway
- ★ India's FIRST Green Expressway
- ★ India's FIRST COMPLETED HAM project 332 Days ahead of schedule
- ★ India's FIRST HAM project to be awarded AAA (SO) credit rating
- ★ India's FIRST HAM project to receive annuity
- ★ India's FIRST HAM project to be re-financed post completion





### APPRECIATION BY PRIME MINISTER OF INDIA SHRI NARENDRA MODI

New Delhi 23 May, 2018

Shri B. K. Goenka Ji,

I am delighted to know of your valuable contribution to the completion of Package I of Delhi-Meerut Expressway, which as you know got completed much before the target date.

We, as a nation, are standing at the cusp of a wave of development that is driven by a young nation with great aspirations. The infrastructure we are building will create new pathways for India's all-inclusive development and open new vistas of opportunity for our people.

It was our former Prime Minister Shri Atal Bihari Vajpayee's vision to connect each and every village and city with all-weather roads. He envisioned India's future built on a firm foundation of enhanced connectivity for people and businesses.


Today, from highways to I-ways, we are ensuring that our nation is ahead of the curve in infrastructural development.

The Delhi-Meerut expressway has showcased India's engineering capabilities that are well integrated with our goal of sustainable development. Also appreciable is the way in which the expressway has been converted into a green belt with initiatives such as drip water irrigation, solar plant and landscape development.

It is a matter of immense joy to see pride in people's eyes when they experience seamless commute through these modern day marvels. The new expressway is one such marvel that will ease the lives of citizens by saving them time and money as well as ensuring that local economy flourishes.

It is my firm belief that the highways built today will become runways for dreams of tomorrow to take flight. I, once again, congratulate everyone associated with this project for achieving a remarkable feat and delivering not just an expressway, but a roadway to progress and prosperity.


I wish you success in all your future endeavours.







## APPRECIATION BY SHRI NITIN GADKARI, UNION MINISTER





## **BUILDING MUCH MORE THAN AN EXPRESSWAY**





Vertical garden developed along the entire bridge

40,000+ Trees

transplanted and retained existing trees



**3,230 Solar Panels**Electrification through solar power of 1050 kWp







**Beautification Initiatives** 

Wall art & replicas of famous monuments



### WELSPUN ENTERPRISES CSR INITIATIVES

#### Working with communities through diverse social interventions to secure stable & sustainable futures



### **Community Healthcare**

#### **Initiatives**

- Weekly health check-up camps being organised
- Regular fogging

#### **Impact**

- Cases of illness have reduced 90% over a span of 6 months
- Malaria/Dengue/Chikungunya cases completely eliminated



### **Potable Water Supply**

#### **Initiatives**

- Distribution of Potable Water every alternate day at slums
- Provided clean & hygienic water bottles for storage

#### **Impact**

- Condition have changed from unavailability of water to doorstep water distribution.
- > 250+ beneficiaries



### **Promoting Education**

#### **Initiatives**

- Providing basic education at a young age
- Distribution of school kits and books for children

#### **Impact**

- Programme started with 20 children, now increased to 60
- 15 students admitted in govt. school post preliminary education at classes



# **FINANCIALS**



## **INCOME STATEMENT Q2 & H1 FY20 - STANDALONE**

Income Statement Snapshot (Rs Million)						
Particulars	Q2 FY20	Q2 FY19	YoY Growth	H1 FY20	H1 FY19	YoY Growth
Revenue from Operations	3,038	2,498	21.6%	8,197	5,968	37.4%
Other Income	174	249	-30.0%	291	427	-32.0%
Total Income	3,212	2,747	17.0%	8,488	6,395	32.7%
Operating EBITDA**	364	322	13.1%	995	697	42.8%
Operating EBITDA margin	12.0%	12.9%	-91 bps	12.1%	11.7%	46 bps
EBITDA	511	479	6.7%	1,232	942	30.7%
EBITDA margin	15.9%	17.4%	-154 bps	14.5%	14.7%	-22 bps
PBT (before exceptional)	373	421	-11.5%	963	827	16.3%
Reported PBT	373	432	-13.8%	963	841	14.5%
PAT	324	331	-2.2%	700	600	16.5%
PAT margin	10.1%	12.0%	-197 bps	8.2%	9.4%	-114 bps
Cash PAT	431	395	9.1%	896	726	23.5%

Note: Cash PAT = Reported PBDT – Current tax + Non-cash ESOP expenses \*\* Adjusted for notional interest under IndAS & non cash ESOP exp.



## **INCOME STATEMENT TREND - STANDALONE**

Income Statement Snapshot (Rs Million)			
Particulars	FY18	FY19	H1FY20
Revenue from Operations	9,972	17,394	8,197
Other Income	956	546	291
Total Income	10,928	17,940	8,488
Operating EBITDA**	951	2,106	995
Operating EBITDA margin	9.5%	12.1%	12.1%
EBITDA	1,660	2,369	1,232
EBITDA margin	15.2%	13.2%	14.5%
PBT (before exceptional)	1,385	2,122	963
Reported PBT	1,527	2,320	963
PAT	1,097	1,537	700
PAT margin	10.0%	8.6%	8.2%
Cash PAT	1,298	1,809	896

Note: Cash PAT = Reported PBDT - Current tax + Non-cash ESOP expenses

<sup>\*\*</sup> Adjusted for notional interest under IndAS & non cash ESOP exp.



## **BALANCE SHEET SNAPSHOT - STANDALONE**

Balance Sheet Snapshot (Rs. Million)	30 <sup>th</sup> Sept 2019	31 <sup>st</sup> Mar 2019
Net worth	16,426	15,993
Gross Debt	1,739	1,709
- Long Term Debt	491	130
- Short Term Debt	1,248	1,579
Cash & Cash Equivalents	3,325	4,737
Net Debt /(Cash)	(1,586)	(3,028)
Other Long Term Liabilities	322	315
Total Net Fixed Assets (incl. CWIP)	744	645
Net Current Assets (Excl. Cash & Cash Equivalents) (adj.)	1,947	1,328
Other Long Term Investments and assets (adj.)	12,472	11,306

Note: Cash & Cash Equivalents includes liquid Investments & ICDs

Short-term loans of Rs. 1,248 million are adequately supported by net current assets and long-term loans of Rs. 491 mn are adequately supported by net fixed assets



### **KEY HIGHLIGHTS**



- Strong Order book with visibility of significant revenue growth
- Asset light business model in Infra with regular project value-enhancement post COD
- Demonstrated Operational Excellence with earlier-than-scheduled completion
- Focus on Sustainable and Inclusive Growth
- Strong Corporate Governance Experienced Board with 50% Independent Directors
- Transparency through Timely Disclosures with Stated Dividend Distribution Policy
- Management with Proven Track Record



## **WAY FORWARD**



Continue approach of prudent bid/buy strategy to strengthen HAM portfolio



Targeting projects where differentiation is possible



Tapping opportunities in State road HAM projects on a selective basis



Divest/securitise completed projects in order to unlock value and capital



Looking at opportunities in associated areas in Infra; targeting water segment



Explore and develop existing oil & gas blocks



## **THANK YOU**

## For further details, please contact:

Harish Venkateswaran

AVP - Group Finance and Strategy

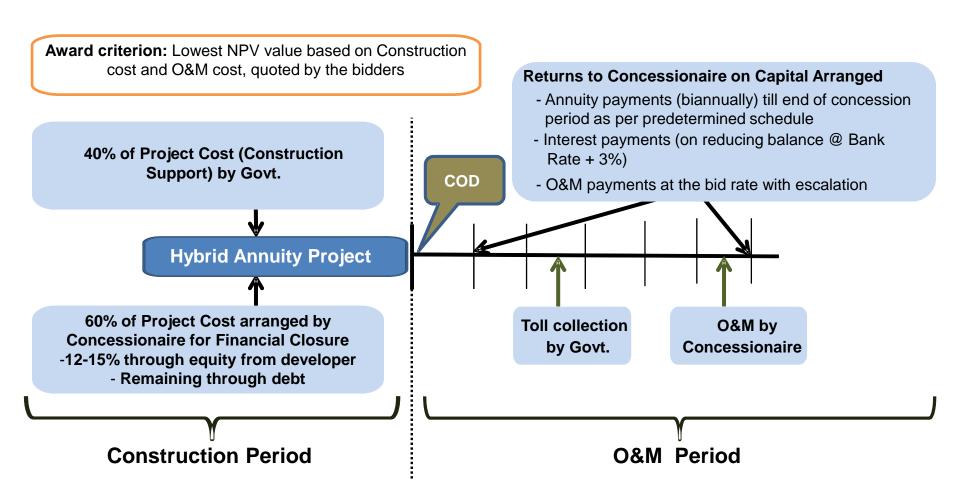
Email: harish\_venkateswaran@welspun.com



## **APPENDIX**



## NHAI HYBRID ANNUITY MODEL (HAM) OVERVIEW





## **HAM BETTER THAN BOT**

	BOT Toll	НАМ
Traffic Risk	Risk borne by concessionaire	No risk on the concessionaire
Toll Tariff Rates	Risk with concessionaire as tariffs decided as per National Tariff Policy	No risk on the concessionaire
Equity Requirement	Higher (25-30% of project cost)	Lower (12-15% of project cost)
Project Credit Rating	Lower rating based on the higher risk	Better rating during construction Once constructed, AAA (SO) credit rating
Mobilization Advances	No mobilization advance is granted from Authority during construction period	Mobilization advances can be availed from Authority upto 10% of bid Project Cost @ RBI Bank Rate during construction period
O&M Payments	No separate O&M payments from the authority	Separate O&M payments from the authority



### WELSPUN ENTERPRISES INFRASTRUCTURE PORTFOLIO

#### **HAM PROJECTS**

#### **Delhi-Meerut Expressway (Pkg 1)**

Authority: NHAI

Status: Completed; First Two

Annuities Received

Gagalheri-Saharanpur-Yamunanagar (GSY)

Authority: NHAI

Status: Under Construction

2

#### **Chutmalpur-Ganeshpur (CGRG)**

Authority: NHAI

Status: Under Construction

3

#### **Aunta-Simaria**

Authority: NHAI

Status: Under Construction

4

#### Chikhali-Tarsod

Authority: NHAI

Status: Under Construction

5

#### Package No. AM 2

Authority: Maharashtra PWD

Status: Under Construction

6

#### Sattanathapuram-Nagapattinam

Authority: NHAI

Status: CA signed / Debt tied up

7

#### **BOT PROJECTS**

#### **Dewas Water**

Authority: MPSIDC Status: Operational

(Modified Project PCOD received)

#### **Himmatnagar Bypass**

Authority: GSRDC Status: Operational

Robust portfolio of 9 infrastructure projects in roads and water supply



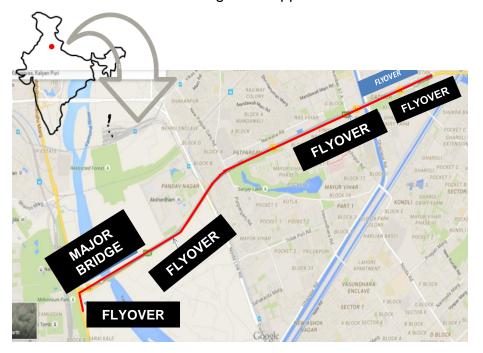


## HAM: DELHI-MEERUT EXPRESSWAY PACKAGE 1

**Scope:** 14 Lane expressway: Six-laning of Delhi – Meerut Expressway & four-laning either side from 0<sup>th</sup> km to existing km 8.4 of NH-24 in Delhi

**Status:** Record completion within 19 months. Received first two annuities within the stipulated time and early completion bonus of Rs. 271 mn from NHAI.

Outstanding loan re-financed @ 8.82% p.a. – First HAM refinancing post project completion, in the country. Top-up loan of ~ Rs. 900 mn awaiting NHAI approval.



Project Length (Kms)	8.716 Km
Award Date	Jan 2016
Financial Closure	Achieved
Appointed Date	28th Nov 2016
Scheduled Construction Period	30 months
COD Date	28 <sup>th</sup> June 2018
Concession Period after COD	15 Years

PROJECT COST & FINANCING	(Rs. Mn)
Bid Project Cost	8,415
Means of Finance	
- NHAI	3,366
- Debt	4,000
- Equity	1,049
O&M Cost (First Year)	39.5



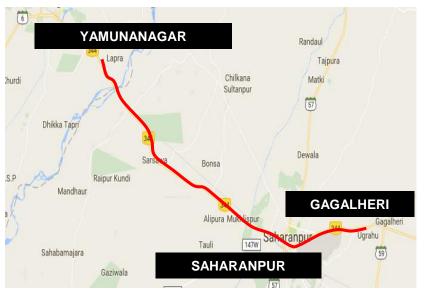


## HAM: GAGALHERI-SAHARANPUR-YAMUNANAGAR

**Scope:** 4-Laning of Gagalheri-Saharanpur-Yamunanagar section of NH-73 in UP / Haryana

**Status:** NHAI declared the Appointed Date for the Project as 26<sup>th</sup> January 2018; execution in full swing





Project Length (Kms)	51.5 Km
Acquisition Date	Jan 2018
Financial Closure	Achieved
Appointed Date	26 <sup>th</sup> Jan 2018
Scheduled Construction Period	24 months
Concession Period after COD	15 Years

PROJECT COST & FINANCING	(Rs. Mn)
Bid Project Cost	11,840
Means of Finance	
- NHAI	4,736
- Debt	5,683
- Sponsor's Commitment	1,421
O&M Cost (First Year)	100





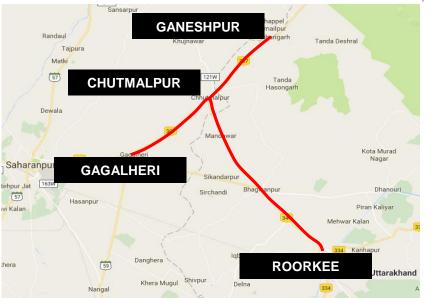
### HAM: CHUTMALPUR-GANESHPUR & ROORKEE-CHUTMALPUR-GAGALHERI

**Scope:** 4-Laning of Chutmalpur-Ganeshpur section of NH-72A & Roorkee-Chutmalpur-Gagalheri section of NH-73 in UP & Uttarakhand

Status: NHAI declared the Appointed Date as 28th

February 2018; execution in full swing





Project Length (Kms)	53.3 Km
Acquisition Date	Jan 2018
Financial Closure	Achieved
Appointed Date	28 <sup>th</sup> Feb 2018
Scheduled Construction Period	24 months
Concession Period after COD	15 Years

PROJECT COST & FINANCING	(Rs. Mn)
Bid Project Cost	9,420
Means of Finance	
- NHAI	3,768
- Debt	4,522
- Sponsor's Commitment	1,130
O&M Cost (First Year)	100





## HAM: AUNTA-SIMARIA (Ganga Bridge with Approach Roads)

**Scope:** Six- Laning from Aunta-Simaria (Ganga Bridge with Approach Roads) Section from km 197.9 to km 206.1 of NH-31 in Bihar. **Includes widest extradosed bridge on Ganga river** 

**Status:** NHAI declared the Appointed Date as 30th August

2018; execution in full swing



Project Length (Kms)	8.15 Km
Award Date	Aug 2017
Financial Closure	Achieved
Appointed Date	30 <sup>th</sup> Aug 2018
Scheduled Construction Period	42 months
Concession Period after COD	15 Years



PROJECT COST & FINANCING	(Rs. Mn)
Bid Project Cost	11,610
Means of Finance	
- NHAI	4,644
- Debt	5,573
- Equity	1,393
O&M Cost (First Year)	99





## **HAM: CHIKHALI-TARSOD**

**Scope:** 4-laning of Chikhali – Tarsod (Package-IIA) section of NH-6 from km 360.0 to km 422.7 in Maharashtra

**Status:** NHAI declared the Appointed Date as 16th January 2019; execution in full swing





Project Length (Kms)	62.7 Km
Acquisition Date	Jan 2018
Financial Closure	Achieved
Appointed Date	16 <sup>th</sup> Jan 2019
Scheduled Construction Period	30 months
Concession Period after COD	15 Years

PROJECT COST & FINANCING	(Rs. Mn)
--------------------------	----------

	40.400
Bid Project Cost	10,480
Means of Finance	
- NHAI	4,192
- Debt	5,030
- Sponsor's Commitment	1,258
O&M Cost (First Year)	40.1





## HAM: PACKAGE NO. AM 2

**Scope:** Upgradation of Roads in Maharashtra State or Two Laning Road/ Two Laning Road with paved shoulder under MRIP Package on Hybrid Annuity Mode (HAM) Package No. AM 2.

**Key Features:** Concessionaire to receive 60% of the Bid Project Cost (BPC) during the construction period (vs. 40% in NHAI projects); balance 40% of BPC and O&M paid in a period of 10 years (vs. 15 years in NHAI projects)

**Status:** Authority declared the Appointed Date

as 28th May 2019; execution in full swing



Project Length (Kms)	352.15 Km
Award Date	Nov 2018
Financial Closure	Achieved
Appointed Date	28th May 2019
Scheduled Construction Period	24 months
Concession Period after COD	10 Years

PRO.IF	ECT COS	ST & FIN	ANCING	(Rs.	Mn'
--------	---------	----------	--------	------	-----

Bid Project Cost	14,600
Means of Finance (Expected)	
- Maharashtra PWD	8,760
- Debt	4,088
- Equity	1,752

|--|

<sup>\*</sup> Table figures are excluding GST





## HAM: SATTANATHAPURAM - NAGAPATTINAM

**Scope:** 4 laning of Sattanathapuram to Nagapattinam (Design Ch Km 123.8 to Km 179.6) section of NH-45A (New NH -332) in Tamil Nadu

**Status:** Received Letter of Award (LoA) in July 2018; signed concession agreement on 3<sup>rd</sup> Dec 2018. Company has submitted financial closure documents to NHAI and is awaiting appointed date.



#### **PROJECT DETAILS**

Project Length (Kms)	55.755 Km
Award Date	July 2018
Financial Closure	FC documents submitted to NHAI
Appointed Date	Post Financial Closure
Scheduled Construction Period	24 months
Concession Period after COD	15 Years

#### PROJECT COST & FINANCING (Rs. Mn)

Bid Project Cost	20,045
Means of Finance	
- NHAI	8,018
- Debt	9,622
- Equity	2,405
O&M Cost (First Year)	50



## **EXISTING BOT PROJECTS SUMMARY**

#### Experience & expertise of successfully operating water project and 500+ kms of roads

(Rs. Mn)

Sector	Project Name	Location	Value on books (March-19)	External Debt on books (March-19)	COD	Concession End
Highways	Himmatnagar Bypass	Gujarat	7	-	Apr-06	Jun-20
Water Supply	Dewas Water*	MP	1,246	494	Sep-08	Jun-37
	Total		1,253	494		

### \*Dewas Water – Modified Project

- ➤ Modified project involves the supply of treated water of up to 23 MLD to industrial customers in Dewas
- > PCOD received w.e.f 30<sup>th</sup> April 2019
- > Estimated cost of the modified project is Rs. 1,463 mn including subsumed debt of the existing project

### **Dewas Bhopal Road Project**

- ➤ In FY19, 13% residual stake in Dewas Bhopal road project was sold for Rs. 577 million.
- ➤ With this, WEL has completely exited the project at a total consideration of Rs. 1,841 million as against its fund infusion of Rs. 854 million implying a multiple of 2.15x



## **INVESTMENT IN OIL & GAS BLOCKS: POTENTIAL VALUE ACCRETION**

Adani Welspun Exploration Ltd (AWEL), a 65:35 JV between Adani Group & WEL, is the key investment vehicle

Block Name	Location	AWEL Stake	WEL Effective Stake	Status
MB-OSN-2005/2	Mumbai High	100%	35%	AWEL has decided to execute Phase – II of the exploration
GK-OSN-2009/1	Kutch	25%	8.75%	Declaration of Commerciality (DoC) filed by operator; preparation of Field Development Plan (FDP) in progress
CB-ONN-2005/4	Palej	_ *	35%	Consortium had stuck oil in the block. Termination notice served by MoPNG due to default of Naftogaz India holding 10% stake; non-defaulting partners AEL and WEL have requested for transfer of this 10% stake to AEL/AWEL. Request pending for approval by DGH/MoPNG.
B9 Cluster (DSF)	Mumbai High	100%	35%	Field Development Plan (FDP) submitted to DGH; Anticipated capital cost for full field development is USD 110 mn (at AWEL level)

Value accretion expected on the invested amount of Rs. 5 Bn

Revenue from first block expected in FY20-21

<sup>\* 55%</sup> stake directly held by Adani Enterprises Ltd and 35% by WEL